Blu2Light Light Management - DigiLED 4CH



BLUETOOTH® WIRELESS
TECHNOLOGY DEVICES FOR
INSTALLATION IN LUMINAIRES





BLUETOOTH® WIRELESS TECHNOLOGY DEVICES FOR INSTALLATION IN LUMINAIRES

Blu2Light – The intelligent wireless lighting control solution

Blu2Light is the first completely open Bluetooth® wireless technology system with mesh functionality for the professional lighting market, which, in addition to a variety of functions for lighting control, offers the luminaire manufacturer added IoT benefits with maximum system security.

Blu2Light DigiLED 4CH

Innovative 4-channel Bluetooth® constant voltage dimmer for LED modules from 12 VDC to 48 VDC.

- Configuration via LINA Connect App
- Control via LINA Touch App
- 4 individually controllable output channels
- Comfortable adjustment of RGBW light colours

The Blu2Light DigiLED 4CH is suitable for applications in ambient and general lighting solutions between 12 and 48 VDC. A typical application for the DigiLED 4CH is the wireless colour control of an RGBW LED module.

Blu2Light DigiLED 4CH

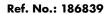
- CONFIGURATION VIA LINA CONNECT APP
- **CONTROL VIA LINA TOUCH APP**
- 4 INDIVIDUALLY CONTROLLABLE OUTPUT CHANNELS
- COMFORTABLE ADJUSTMENT OF RGBW LIGHT COLOURS
- OPERATING LIFETIME: 50,000 HRS.
- PRODUCT GUARANTEE: 5 YEARS




Blu2Light DigiLED 4CH

Technical data:

- 4 channel constant voltage dimmer with Bluetooth® wireless technology for RGBW applications
- For luminaire installation and independent mounting with cord grip
- Mounting: M3 screws

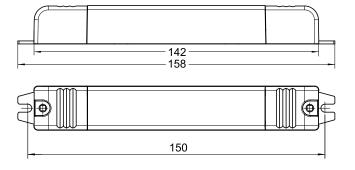




Туре	DigiLED 4CH		
Ref. No.	186839		
Communication	Blu2Light Mesh Network		
Frequency range	2402-2480 MHz		
HF output power	< 10 mW EIRP		
Power consumption standby/operation	0.3W / max. 115 W		
Input voltage range (depending on LED module)	11-50 VDC		
Ambient temperature t _a	0-50 °C		
IP protection	IP20		
Protection class			
Dimensions (with cord grip)	158x22x19 mm (LxWxH)		
Casing	plastic, white		
Weight	41 g		
Plua-in terminal for conductor cross-section	Input 0.5-1.5 mm ² / Output (-) Poles: 0.2-0.5 mm ² / Output (+) Pole 0.5-1.5 mm ²		

Operational channels	4 channels			1 channel		
Voltage	12 V	24 V	48 V	12 V	24 V	48 V
Max. load per channel	1.2 A	1.2 A	0.6 A	4.8 A	4.8 A	2.4 A
Min. dimming level (PWM): 1250 Hz (flicker-free)	-	•				

Dimensions:





Product guarantee

- 5 years
- The conditions for the Product Guarantee of the Vossloh-Schwabe Group shall apply as published on our homepage (www.vossloh-schwabe.com).
 We will be happy to send you these conditions upon request.





The values in this data sheet may change due to technical innovations and are subject to change without notice.



Blu2Light DigiLED 4CH

Matching:

AluLED RGB LED modules in flat aluminium profile

- Built-in heat sink for optimal thermal management
- Plug & play through pre-assembled plugs
- Available in 3 lengths: 320 mm, 920 mm, 1220 mm

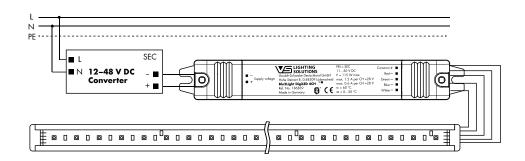
Ref. No.: 571139, 571140, 571141

LED Line Flex RGBW

- Flexible LED module
- Low colour tolerance: 3-fold MacAdam
- On-board current control

Ref. No.: 569826, 569825

Connection example:





Blu2Light DigiLED 4CH

General Safety Instructions

- Only qualified persons are allowed to install and start up Blu2Light products.
- Prior to installing and commissioning the system, read these instructions carefully. Only this will guarantee correct and safe handling. Please keep these instructions as you may need them later.
- The devices must always be disconnected before any work is carried out on them.
- The applicable safety and accident prevention regulations must be observed.
- Opening by unqualified personnel of the products is prohibited: Risk of death from electric shock! The devices must only be repaired by the manufacturer.
- Supply of external voltage to the input side, e.g. 230 V mains voltage, may destroy the products.

Mounting

Secure the DigiLED 4CH with two screws.

Connect a power supply between 11 and 50 VDC on the input side.

The maximum allowed cable length between power supply and Blu2Light DigitED 4CH is 1.5 m. On the output side, connect the respective color channels (red/green/blue/white) and the positive pole of the LED module. Colour channels not required can be left free. When connecting the power supply and the LED module, ensure correct polarity, otherwise the device and/or the LED module may be destroyed! For independent mounting, the strain relief caps must also be mounted.

Power supply

This product does not contain its own power supply and must be supplied with 12–48 V constant voltage. Please refer to our system overview for suitable VS power supplies and corresponding drivers.

Overvoltage protection of the 11-50V interface

Connecting higher voltages than 50VDC will destroy the products. Operation with voltages < 11VDC / > 50VDC or 230VAC is generally not permitted!

Installation instructions

Conductor cross-section input side: 0.5-1.5mm² for rigid or flexible conductors Conductor cross section output side: (-) Poles: 0.2-0.5mm² / (+) Pole 0.5-1.5mm²

Setup and operation

The Blu2Light luminaire installation devices are configured with LINA Connect App and can be operated via the LINA Touch App. For the exact procedure for configuring the devices, please refer to the instructions in the Blu2Light App or the corresponding documentation. An Apple iPad is required for setup, and both tablets and smartphones can be used for operation. Both are not included in the delivery.

Bluetooth® wireless technology

The Bluetooth® word mark and logos are registered trademarks owned by the Bluetooth SIG, Inc. and any use of such marks by Vossloh-Schwabe is under license. Other trademarks and trade names are those of their respective owners.

CE

We, Vossloh-Schwabe Deutschland GmbH, herewith confirm that these devices comply with the basic requirements of the directive 2014/53 / EU and other relevant directives. The entire text of the declaration of conformity can be obtained from the following address:

Vossloh-Schwabe Deutschland GmbH Hohe Steinert 8 D-58509 Lüdenscheid

LINA Connect Konfiguration	iOS
Tablet	Version 10 und höher

LINA Touch Bedienung	iOS
Tablet	Version 10 und höher
Smartphone	

LINA Touch Bedienung	Android
Tablet	Version 5 und höher
Smartphone	

The values in this data sheet may change due to technical innovations and are subject to change without notice.

